VAT: BE 0454.276.239 www.daidalospeutz.be





NOISE LAB TEST REPORT Number A-2024LAB-021-2-45443_E

Customer: Texdecor

> Rue d'Hem, 2 59780 Willems

France

Client: Contacts: Max Olivier Loubert

Noise lab: Gert-Jan Loobuyck

Tests: Measurement of sound absorption in the reverberation room

Product name: Texdecor: SlimBox Baffle 1140x280x50, one object - suspension height 300 mm

Normative references:

NBN EN ISO 354:2003 Acoustics - Measurement of sound absorption in a reverberation room

NBN EN ISO 11654:1997

Acoustics - Sound absorbers for use in buildings - Rating of sound absorption

NBN ISO 9613-1:1996 Acoustics - Attenuation of sound during propagation outdoors part 1: Calculation of the absorption of sound by the atmosphere

ISO 12999-2:2020 Acoustics - Determination and application of measurement uncertainties in building acoustics

Part 2: Sound absorption

To perform the above measurements, the laboratory of Daidalos Peutz is accredited by BELAC, "The Belgian Accreditation Body", under the certificate nr N°451-TEST. The activities covered by this accreditation certificate are covered by the EA MLA.

BELAC is a signatory of all existing multilateral agreements and recognition agreements of International Laboratory Accreditation Cooperation (ILAC). In this way, reports issued by BELAC accredited bodies are internationally accredited.

Date and reference of the request: 21/02/2024 2024LAB-021 Date of receipt of the specimen(s): 27/05/2024 2 Date of construction: 31/05/2024 Date of tests: 31/05/2024 Date of preparation of the test report: 9/07/2024

The measurements were carried out at Daidalos Peutz Laboratory for Acoustics at Hooglede, see appendix 1 This test report together with its annexes contains: pages and must be multiplied only in its entirety

Technical Manager,

Laboratory Engineer,

Micertal 3 Paul Mees Els Meulemans

VAT: BE 0454.276.239 www.daidalospeutz.be





Report no.: A-2024LAB-021-2-45443_E

NOISE LAB TEST REPORT Number A-2024LAB-021-2-45443_E

MEASURING EQUIPMENT

Signal

Brüel & Kjaer - 4292: Omni Power Sound Source

Microphone system:

Brüel & Kjaer - 4189-L-001: 1/2" free field microphone prepolarized, inclusive 2669L TEDS

Brüel & Kjaer - 4189 : 1/2" free field microphone, 6Hz to 20kHz, prepolarized

Brüel & Kjaer - 2669 : 1/2" microphone preamplifier

Brüel & Kjaer - 4231 : Sound calibrator 94&114dB SPL-1000Hz, Fulfils IEC 60942(2003)Class1

Number of source positions: 2 (Different sound source positions at least 3m apart.

Number of microphone positions for each source position:

Number of measured decays curves:

8 The measurements shall be made with different microphone positions which are at least 1,5m apart, 2m from any sound source and 1m from

Total number of measurements with different positions any room surface and the test specimen.)

for microphone & source: 16

Signal processing

Brüel & Kjaer - 2716C : Power amplifier

Brüel & Kjaer - 3050-A-6/0: Signal generator, 6-ch. Inputmodule LAN-XI

Brüel & Kjaer - 3160-A-042: Signal generator, 4/2-ch. Input/output module LAN-XI

Brüel & Kjaer: PULSE Labshop Version 13.5

A PC with all necessary software

Reverberation room

Dimensions of the room: Total volume: 298,3 m³

 Length:
 9,99 m

 Width
 4,97 m

 Height
 5,98 m

 Volume door opening :
 1,32 m³

 Total area:
 279,9 m²

 $I_{max} = 12,65 \text{ m} < 1,9 \text{ V}^{1/3}$

In order to improve the diffusivity, the use of diffusers is necessary

The test specimen shall have a maximum area of 15,62 m², which depends on the room volume







NOISE LAB TEST REPORT Number A-2024LAB-021-2-45443_E

TEST METHOD

The tests were conducted in accordance with the provisions of the test method EN ISO354:2003. A detailed description of the test set up has been given in the figures of annex 1 of this report.

The measurement method can be simply descibed as follows:

Essence of the test is in measuring of the reverberation time in the empty reflecting room and in the same room with the test sample inside it. The sound-absorption properties of a material depend on how the material is mounted during the test. Annex B of ISO 354:2003 specifies several different standard mountings that shall be used during a test for sound absorption. Normally a test specimen is tested using only one of the specified mountings.

From these reverberation times, the equivalent sound absorption area of the test specimen, is calculated by using Sabine's equation. Measurement is carried out in ranges of 1/3 octave and interval from 100Hz to 5000Hz.

The equivalent sound absorption area of the empty reverberation room, A1, in square metres, shall be calculated using the formula (1):

$$A_1 = 55.3 \text{ V} / (c_1 T_1) - 4 \text{Vm}_1$$
 [m²] (1)

The equivalent sound absorption area of the reverberation room containing a test specimen, A2, in square metres, shall be calculated using the formula (2):

$$A_2 = 55.3 \text{ V / } (c_2 T_2) - 4 \text{Vm}_2$$
 [m²] (2)

The equivalent sound absorption area of the test specimen, AT, in square metres, shall be calculated using the formula (3):

$$A_T = A_2 - A_1 = 55,3 \text{ V } (1/c_2T_2-1/c_1T_1) - 4\text{V}(m_2-m_1)$$
 [m²] (3

The sound absorption coefficient of a plane absorber or a specified array of test objects shall be calculated using the formula (4):

	$\alpha_S = A_T / S$	(4) NOTE	For discrete objects A $_{obj}$ is used instead of α $_{s}$
•			For a specific array of objects the result is given as α_s

The equivalent sound absorption area of discrete absorbers or individual objects shall be calculated using the formula (5):

		$A_{obj} = A_T / n$	where n is the number of tested objects (5)
whereas:	A ₁	=	The equivalent sound absorption area of the empty reverberation room in square metres
	A_2	=	The equivalent sound absorption area of the reverberation room containing a test specimen in square metres
	V	=	volume, in cubic metres, of the empty reverberation room [m³]
	c_1,c_2	=	the propagation speed of sound in air, in [m/s], calculated using the formula
			(in function of the temperature in the room during the test)
			c=331 + 0,6 t with t = the air temperature in degrees Celsius for temperatures in the range of 15°C to 30°C
	T ₁	=	the reverberation time, in seconds, of the empty reverberation room
	T_2	=	the reverberation time, in seconds, of the reverberation room after the test specimen has been introduced
	m_1, m_2	=	the power attenuation coefficient, in reciprocal metres, calculated according to ISO 9613-1:1993
	A_T	=	The equivalent sound absorption area of the test specimen in square metres
	S	=	the area, in square metres, covered by the test specimen
	α_{s}	=	the sound absorption coefficient
	A_{obj}	=	the equivalent sound absorption area per object
	n	=	the number of tested discrete or individual objects

SPECIAL MEASUREMENT CONDITIONS

-			
-			
-			
-			
-			
	n/a		

VAT: BE 0454.276.239 www.daidalospeutz.be





Report no.: A-2024LAB-021-2-45443_E

NOISE LAB TEST REPORT Number A-2024LAB-021-2-45443_E

RATING OF SOUND ABSORPTION

A_{obi} EQUIVALENT SOUND ABSORPTION AREA PER OBJECT

Frequency-dependent value of the sound absorption coefficient which is based on measurements on one-third-octave bands in accordance with ISO 354 and which is calculated in octave bands in accordance with the standard ISO 11654:1997.

The equivalent sound absorption area for each octave band i, is calculated from the arithmetic mean value of the three one-third octave sound absorption coefficients within the octave. In line with the standard ISO 354, the mean value is calculated to the first decimal.

α_{w} Weighted sound absorption coefficient

The weighted sound absorption coefficient is determined as a single number value from the practical sound absorption coefficients from 250 Hz to 4000 Hz. The practical sound absorption coefficient is calculated according to ISO 11654:1997. Single-number frequency-independent value which equals the value of the reference curve at 500 Hz after shifting is as specified in the standard ISO 11654:1997.

But an individual object is NOT evaluated with the standard ISO 11654, both in terms of the single-number value and the absorption class.

Test results related to tested object only. The test results should not be considered as material constants, the absorption depends not only on the material itself. The method of construction, the size of the material surface and its place in the room, affect the sound absorption characteristics of the test element.

ACCURACY

The accuracy of the absorption coefficients as calculated can be expressed in terms of repeatability of measured reverberation times (tests within one laboratory) and reproducibility (between various laboratories)

The expanded uncertainty under reproducibility conditions, U, is calculated in accordance to the standard ISO 12999-2 for the confidence level of 95%, used the coverage factor k=2

U = u*k

met u = uncertainty under reproducibility conditions

k = coverage factor (k=2 for a confidence level of 95%)

U = expanded uncertainty under reproducibility conditions

This standard specifies how to calculate:

- the uncertainty of sound absorption coefficients and equivalent sound absorption areas measured according to ISO 354

The numbers given are derived form inter-laboratory measurements with different types of test specimens including suspended ceilings, mineral wool, foams.

Belgium VAT: BE 0454.276.239 www.daidalospeutz.be





NOISE LAB TEST REPORT Number A-2024LAB-021-2-45443_E

A_{obi}

EQUIVALENT SOUND ABSORPTION AREA PER OBJECT

EN ISO 354:2003 Acoustics - Measurement of sound absorption in a reverberation room
EN ISO 11654:1997 Acoustics - Sound absorbers for use in buildings - Rating of sound absorption

Acoustics - Determination and application of measurement uncertainties in building acoustics - Part 2: sound absorption

Identification number of test element: 2 Test date: 31/05/2024

Name of test institute: Daidalos Peutz Laboratory of Acoustics, Hooglede, Belgium

Reverberation room: 298,3 m³ $S_{tot} =$ 279,9 m² Room conditions during measurements: Empty room With testelement °C Temperature: T = 19,0 19,0 Atmospheric pressure: p = 100,8 100,8 kPa $h_r =$ 72 72 % Relative humidity:

Type of test element: Discrete object

Construction characteristics:

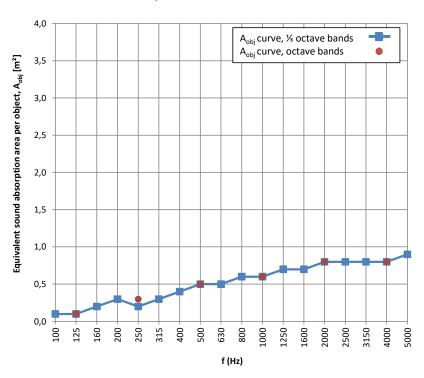
Number of tested objects 3
Number of location setups in the reverberation room 2

Test setup:

3 panels were hung in the reverberation room with the supplied accessories from Texdecor Height of the panels = 300 mm (distance between concrete floor and bottom of the panel) Distance between each panel > 2 m

f(Hz)	T ₁ (s)	T ₂ (s)	A _{obj} [m²]	±U (k=2)
50	12,70	12,67	0,0	
63	9,72	9,43	0,1	± 0,1
80	11,24	10,02	0,2	± 0,2
100	9,51	9,17	0,1	± 0,1
125	8,37	7,81	0,1	± 0,1
160	8,74	7,97	0,2	± 0,1
200	9,50	8,23	0,3	± 0,2
250	9,11	7,99	0,2	± 0,1
315	9,18	7,89	0,3	± 0,1
400	8,66	7,22	0,4	± 0,1
500	8,54	6,83	0,5	± 0,1
630	8,57	6,73	0,5	± 0,1
800	8,22	6,36	0,6	± 0,1
1000	8,35	6,34	0,6	± 0,1
1250	7,85	5,90	0,7	± 0,2
1600	7,09	5,35	0,7	± 0,2
2000	6,37	4,87	0,8	± 0,2
2500	5,60	4,37	0,8	± 0,2
3150	4,72	3,81	0,8	± 0,3
4000	3,80	3,19	0,8	± 0,3
5000	3,16	2,70	0,9	± 0,4

f(Hz)	A _{obj} [m²]	±U (k=2)
63	0,1	
125	0,1	
250	0,3	± 0,1
500	0,5	± 0,3
1000	0,6	± 0,3
2000	0,8	± 0,3
4000	0,8	± 0,3



Note: an individual object is not evaluated according to ISO 11654 (α_w and class)

Requested by: Texdecor,Rue d'Hem, 2,59780 Willems
TESTELEMENT: (product name, for details see Annex 2)

Texdecor: SlimBox Baffle 1140x280x50, one object - suspension height 300 mm

VAT: BE 0454.276.239 www.daidalospeutz.be





NOISE LAB TEST REPORT Number A-2024LAB-021-2-45443_E

ANNEX 1: Description test items by manufacturer

The test sample description given by manufacturer is checked visually as good as possible by the laboratory.

The correspondence between the test element and the commercialized product is the sole responsibility of the manufacturer

Texdecor: SlimBox Baffle 1140x280x50, one object - suspension height 300 mm

Dimensions of the baffle: 1140 mm x 280 mm x 50 mm

Material: PET felt thickness 9 mm

The object is filled with non-woven PES (polyesterwool), thickness 30 mm, 20 kg/m³

remark: the laboratory was unable to inspect the inside of the object,

The technical data sheet of the absorption material is obtained by Texdecor and is listed on the next page in this test report.

Suspension height: 300 mm (distance between the concrete floor and the bottom of the tested object in the reverberation room, or in practice this corresponds to the distance from the ceiling and the top of the object.

Weight: indicative measurement in the laboratory of one panel: ±1461gr

Photo: sample mounted in the reverberation room









VAT: BE 0454.276.239 www.daidalospeutz.be





NOISE LAB TEST REPORT Number A-2024LAB-021-2-45443_E

ANNEX 2: Technical datasheet

The test sample description given by manufacturer is checked visually as good as possible by the laboratory. The correspondence between the test element and the commercialized product is the sole responsibility of the manufacturer

Technical datasheet of the absorption material inside the baffle, provided by Texdecor: remark: the laboratory was unable to inspect the inside of the baffles



- Description

 Non-lissé ouate PES avec fibres fines 100% fibres polyester, certifié GRS

 Thermolié
 Couleur: blanc

Applications
Le traitement acoustique vise à limiter la diffusion et l'amplification des sons en ajoutant des matériaux absorbants polyester

Caractéristiques environnementales • Aucune irritation de la peau et des yeux • Produit classe I selon Ökotex 100, • Recyclable (100% PET) • Pas d'odeur

- Sans aucun produit chimique (sans formaldehyde)
 Imputrescible, pas de prolifération des moisissures
 Ne dégage aucune particule volatile
 Pas d'émission de substances nocives (class A+)

Physical properties

Poids	g/m²	400 - 2000
Densité	kg/m³	20 - 50
Epaisseur	mm	10 - 50
Réaction au feu	400 – 1000g	B-s1, d0 selon EN 13501-1
Réaction au feu	2000g	B-s2, d0 selon EN 13501-1
Absorption Acoustique (Salle de réverbération selon ISO 354)		m of frequency
Dimensions panneaux		Standard:
Largeur	cm	60 - 120
Longueur	m	60 - 120 - 240



VAT: BE 0454.276.239 www.daidalospeutz.be





NOISE LAB TEST REPORT Number A-2024LAB-021-2-45443_E

ANNEX 3: photographs of the test element or the test arrangement

Description of the assembly or drawing or photo

3 identical SlimBox baffles were randomly placed in the reverberation room according to ISO 354.

each object was suspended with the provided slings from Texdecor.

the suspension system in the reverberation room consisted of tripods with a horizontal wooden beam.

The suspension system was not absorbent and is acoustically reflective.

Care was taken to ensure that the objects were at least 1 m from any room boundary and at least 1 m from any microphone.

The objects were treated as individual objects and were arranged randomly, spaced at least 2 m apart.

Aobj [m²] was determined from measurements, with 3 identical baffles placed at two different measurement positions in the reverberation room.


Test position 1:



Test position 2:



Photo: suspension height 300 mm







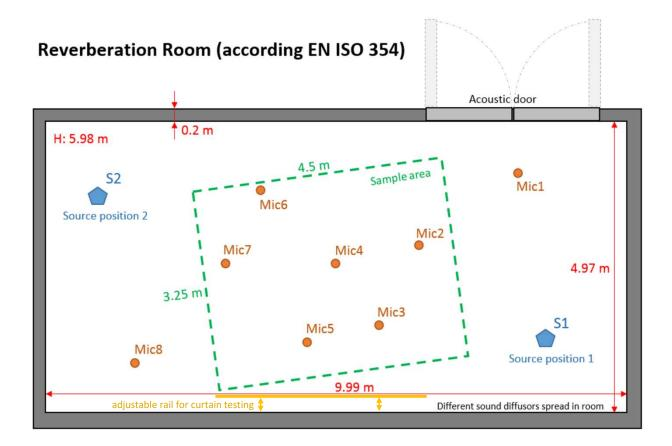


NOISE LAB TEST REPORT Number A-2024LAB-021-2-45443_E

ANNEX 4: Sketch of the test room

Daidalos Peutz Laboratory of Acoustics, Diksmuidesteenweg 17B/1, B-8830 Hooglede, Belgium

The test room was built and finished according ISO 354.



VAT: BE 0454.276.239 www.daidalospeutz.be





NOISE LAB TEST REPORT Number A-2024LAB-021-1-45443_E

Customer: Texdecor

> Rue d'Hem, 2 59780 Willems France

Client: Contacts: Max Olivier Loubert

Noise lab: Gert-Jan Loobuyck

Tests: Measurement of sound absorption in the reverberation room

Product name: Texdecor: SlimBox Baffle 1140x580x50, one object - suspension height 300 mm

Normative references:

NBN EN ISO 354:2003 Acoustics - Measurement of sound absorption in a reverberation room

NBN EN ISO 11654:1997

Acoustics - Sound absorbers for use in buildings - Rating of sound absorption NBN ISO 9613-1:1996 Acoustics - Attenuation of sound during propagation outdoors -

part 1: Calculation of the absorption of sound by the atmosphere

ISO 12999-2:2020 Acoustics - Determination and application of measurement uncertainties in building acoustics

Part 2: Sound absorption

To perform the above measurements, the laboratory of Daidalos Peutz is accredited by BELAC, "The Belgian Accreditation Body", under the certificate nr N°451-TEST. The activities covered by this accreditation certificate are covered by the EA MLA.

BELAC is a signatory of all existing multilateral agreements and recognition agreements of International Laboratory Accreditation Cooperation (ILAC). In this way, reports issued by BELAC accredited bodies are internationally accredited.

Date and reference of the request: 21/02/2024 2024LAB-021 Date of receipt of the specimen(s): 27/05/2024 1 Date of construction: 31/05/2024 Date of tests: 31/05/2024 Date of preparation of the test report: 9/07/2024

The measurements were carried out at Daidalos Peutz Laboratory for Acoustics at Hooglede, see appendix 1 This test report together with its annexes contains: pages and must be multiplied only in its entirety

Technical Manager,

Laboratory Engineer,

Micertal 3 Paul Mees Els Meulemans

VAT: BE 0454.276.239 www.daidalospeutz.be





Report no.: A-2024LAB-021-1-45443_E

NOISE LAB TEST REPORT Number A-2024LAB-021-1-45443_E

MEASURING EQUIPMENT

Signal

Brüel & Kjaer - 4292: Omni Power Sound Source

Microphone system:

Brüel & Kjaer - 4189-L-001: 1/2" free field microphone prepolarized, inclusive 2669L TEDS

Brüel & Kjaer - 4189 : 1/2" free field microphone, 6Hz to 20kHz, prepolarized

Brüel & Kjaer - 2669 : 1/2" microphone preamplifier

Brüel & Kjaer - 4231 : Sound calibrator 94&114dB SPL-1000Hz, Fulfils IEC 60942(2003)Class1

Number of source positions: 2 (Different sound source positions at least 3m apart.

Number of microphone positions for each source position:

Number of measured decays curves:

8 The measurements shall be made with different microphone positions which are at least 1,5m apart, 2m from any sound source and 1m from

Total number of measurements with different positions any room surface and the test specimen.)

for microphone & source: 16

Signal processing

Brüel & Kjaer - 2716C : Power amplifier

Brüel & Kjaer - 3050-A-6/0: Signal generator, 6-ch. Inputmodule LAN-XI

Brüel & Kjaer - 3160-A-042: Signal generator, 4/2-ch. Input/output module LAN-XI

Brüel & Kjaer: PULSE Labshop Version 13.5

A PC with all necessary software

Reverberation room

Dimensions of the room: Total volume: 298,3 m³

 Length:
 9,99 m

 Width
 4,97 m

 Height
 5,98 m

 Volume door opening :
 1,32 m³

 Total area:
 279,9 m²

 $I_{max} = 12,65 \text{ m} < 1,9 \text{ V}^{1/3}$

In order to improve the diffusivity, the use of diffusers is necessary

The test specimen shall have a maximum area of 15,62 m², which depends on the room volume

VAT: BE 0454.276.239 www.daidalospeutz.be





NOISE LAB TEST REPORT Number A-2024LAB-021-1-45443_E

TEST METHOD

The tests were conducted in accordance with the provisions of the test method EN ISO354:2003. A detailed description of the test set up has been given in the figures of annex 1 of this report.

The measurement method can be simply descibed as follows:

Essence of the test is in measuring of the reverberation time in the empty reflecting room and in the same room with the test sample inside it. The sound-absorption properties of a material depend on how the material is mounted during the test. Annex B of ISO 354:2003 specifies several different standard mountings that shall be used during a test for sound absorption. Normally a test specimen is tested using only one of the specified mountings.

From these reverberation times, the equivalent sound absorption area of the test specimen, is calculated by using Sabine's equation. Measurement is carried out in ranges of 1/3 octave and interval from 100Hz to 5000Hz.

The equivalent sound absorption area of the empty reverberation room, A1, in square metres, shall be calculated using the formula (1):

$$A_1 = 55,3 \text{ V } / (c_1 T_1) - 4 \text{Vm}_1$$
 [m²] (1)

The equivalent sound absorption area of the reverberation room containing a test specimen, A2, in square metres, shall be calculated using the formula (2):

$$A_2 = 55.3 \text{ V / } (c_2 T_2) - 4 \text{Vm}_2$$
 [m²] (2)

The equivalent sound absorption area of the test specimen, AT, in square metres, shall be calculated using the formula (3):

$$A_T = A_2 - A_1 = 55,3 \text{ V } (1/c_2T_2-1/c_1T_1) - 4\text{V}(m_2-m_1)$$
 [m²] (3

The sound absorption coefficient of a plane absorber or a specified array of test objects shall be calculated using the formula (4):

ı	$\alpha_S = A_T / S$	(4) NOTE	For discrete objects A $_{obj}$ is used instead of $ \alpha _{ s} $
			For a specific array of objects the result is given as α_s

The equivalent sound absorption area of discrete absorbers or individual objects shall be calculated using the formula (5):

-	$A_{obj} = A_T$	/ n	where n is the number of tested objects (5)
whereas:	A ₁	=	The equivalent sound absorption area of the empty reverberation room in square metres
	A_2	=	The equivalent sound absorption area of the reverberation room containing a test specimen in square metres
	V	=	volume, in cubic metres, of the empty reverberation room [m³]
	c_1,c_2	=	the propagation speed of sound in air, in [m/s], calculated using the formula
			(in function of the temperature in the room during the test) c=331 + 0,6 t with t = the air temperature in degrees Celsius for temperatures in the range of 15°C to 30°C
	T ₁	=	the reverberation time, in seconds, of the empty reverberation room
	T ₂	=	the reverberation time, in seconds, of the reverberation room after the test specimen has been introduced
	m_1, m_2	=	the power attenuation coefficient, in reciprocal metres, calculated according to ISO 9613-1:1993
	A_{T}	=	The equivalent sound absorption area of the test specimen in square metres
	S	=	the area, in square metres, covered by the test specimen
	α_{s}	=	the sound absorption coefficient
	A_{obj}	=	the equivalent sound absorption area per object
	n	=	the number of tested discrete or individual objects

SPECIAL MEASUREMENT CONDITIONS

-		
-		
-		
-		
-		
	a	

VAT: BE 0454.276.239 www.daidalospeutz.be





Report no.: A-2024LAB-021-1-45443_E

NOISE LAB TEST REPORT Number A-2024LAB-021-1-45443_E

RATING OF SOUND ABSORPTION

A_{obi} EQUIVALENT SOUND ABSORPTION AREA PER OBJECT

Frequency-dependent value of the sound absorption coefficient which is based on measurements on one-third-octave bands in accordance with ISO 354 and which is calculated in octave bands in accordance with the standard ISO 11654:1997.

The equivalent sound absorption area for each octave band i, is calculated from the arithmetic mean value of the three one-third octave sound absorption coefficients within the octave. In line with the standard ISO 354, the mean value is calculated to the first decimal.

α_{w} Weighted sound absorption coefficient

The weighted sound absorption coefficient is determined as a single number value from the practical sound absorption coefficients from 250 Hz to 4000 Hz. The practical sound absorption coefficient is calculated according to ISO 11654:1997. Single-number frequency-independent value which equals the value of the reference curve at 500 Hz after shifting is as specified in the standard ISO 11654:1997.

But an individual object is NOT evaluated with the standard ISO 11654, both in terms of the single-number value and the absorption class.

Test results related to tested object only. The test results should not be considered as material constants, the absorption depends not only on the material itself. The method of construction, the size of the material surface and its place in the room, affect the sound absorption characteristics of the test element.

ACCURACY

The accuracy of the absorption coefficients as calculated can be expressed in terms of repeatability of measured reverberation times (tests within one laboratory) and reproducibility (between various laboratories)

The expanded uncertainty under reproducibility conditions, U, is calculated in accordance to the standard ISO 12999-2 for the confidence level of 95%, used the coverage factor k=2

U = u*k

met u = uncertainty under reproducibility conditions

k = coverage factor (k=2 for a confidence level of 95%)

U = expanded uncertainty under reproducibility conditions

This standard specifies how to calculate:

- the uncertainty of sound absorption coefficients and equivalent sound absorption areas measured according to ISO 354

The numbers given are derived form inter-laboratory measurements with different types of test specimens including suspended ceilings, mineral wool, foams.

Belgium VAT: BE 0454.276.239 www.daidalospeutz.be





NOISE LAB TEST REPORT Number A-2024LAB-021-1-45443_E

Aobi

EQUIVALENT SOUND ABSORPTION AREA PER OBJECT

EN ISO 354:2003 Acoustics - Measurement of sound absorption in a reverberation room
EN ISO 11654:1997 Acoustics - Sound absorbers for use in buildings - Rating of sound absorption

Acoustics - Determination and application of measurement uncertainties in building acoustics - Part 2: sound absorption

Identification number of test element: 1 Test date: 31/05/2024

Name of test institute: Daidalos Peutz Laboratory of Acoustics, Hooglede, Belgium

Reverberation room: 298,3 m³ $S_{tot} =$ 279,9 m² Room conditions during measurements: Empty room With testelement °C Temperature: T = 19,0 19,3 Atmospheric pressure: p = 100,8 100,8 kPa $h_r =$ 72 70 % Relative humidity:

Type of test element: Discrete object

Construction characteristics:

Number of tested objects 3
Number of location setups in the reverberation room 2

Test setup:

3 panels were hung in the reverberation room with the supplied accessories from Texdecor Height of the panels = 300 mm (distance between concrete floor and bottom of the panel) Distance between each panel > 2 m

f(Hz)	T ₁ (s)	T ₂ (s)	A _{obj} [m²]	±U (k=2)
50	12,70	12,58	0,0	
63	9,72	8,82	0,2	± 0,3
80	11,24	9,47	0,3	± 0,3
100	9,51	8,82	0,1	± 0,2
125	8,37	7,10	0,3	± 0,2
160	8,74	7,29	0,4	± 0,2
200	9,50	7,47	0,5	± 0,2
250	9,11	7,00	0,5	± 0,2
315	9,18	6,80	0,6	± 0,2
400	8,66	6,21	0,7	± 0,2
500	8,54	5,78	0,9	± 0,2
630	8,57	5,65	1,0	± 0,2
800	8,22	5,37	1,0	± 0,2
1000	8,35	5,16	1,2	± 0,2
1250	7,85	4,85	1,3	± 0,2
1600	7,09	4,46	1,3	± 0,2
2000	6,37	4,10	1,4	± 0,2
2500	5,60	3,72	1,4	± 0,3
3150	4,72	3,33	1,4	± 0,3
4000	3,80	2,81	1,4	± 0,4
5000	3,16	2,46	1,4	± 0,5

f(Hz)	A _{obj} [m²]	±U (k=2)
63	0,2	
125	0,3	
250	0,5	± 0,1
500	0,9	± 0,3
1000	1,2	± 0,3
2000	1,4	± 0,3
4000	1,4	± 0,3

4,0 A_{obj} curve, ⅓ octave bands A_{obi} curve, octave bands Equivalent sound absorption area per object, $A_{\text{obj}}\left[\text{m}^{2}\right]$ 3,5 3,0 2.5 2,0 1,5 1,0 0,5 0,0 000 160 200 250 400 500 630 800 f (Hz)

Note: an individual object is not evaluated according to ISO 11654 (α_w and class)

Requested by: Texdecor,Rue d'Hem, 2,59780 Willems
TESTELEMENT: (product name, for details see Annex 2)

Texdecor: SlimBox Baffle 1140x580x50, one object - suspension height 300 mm







NOISE LAB TEST REPORT Number A-2024LAB-021-1-45443_E

ANNEX 1: Description test items by manufacturer

The test sample description given by manufacturer is checked visually as good as possible by the laboratory.

The correspondence between the test element and the commercialized product is the sole responsibility of the manufacturer

Texdecor: SlimBox Baffle 1140x580x50, one object - suspension height 300 mm

Dimensions of the baffle: 1140 mm x 580 mm x 50 mm

Material: PET felt thickness 9 mm

The object is filled with non-woven PES (polyesterwool), thickness 30 mm, 20 kg/m³

remark: the laboratory was unable to inspect the inside of the object,

The technical data sheet of the absorption material is obtained by Texdecor and is listed on the next page in this test report.

Suspension height: 300 mm (distance between the concrete floor and the bottom of the tested object in the reverberation room, or in practice this corresponds to the distance from the ceiling and the top of the object.

Weight: indicative measurement in the laboratory of one panel: ±2982gr

Photo: sample mounted in the reverberation room



Photo: section view, Slimbox baffle







NOISE LAB TEST REPORT Number A-2024LAB-021-1-45443_E

ANNEX 2: Technical datasheet

www.daidalospeutz.be

The test sample description given by manufacturer is checked visually as good as possible by the laboratory. The correspondence between the test element and the commercialized product is the sole responsibility of the manufacturer

Technical datasheet of the absorption material inside the baffle, provided by Texdecor: remark: the laboratory was unable to inspect the inside of the baffles



- Description

 Non-lissé ouate PES avec fibres fines 100% fibres polyester, certifié GRS

 Thermolié
 Couleur: blanc

Applications
Le traitement acoustique vise à limiter la diffusion et l'amplification des sons en ajoutant des matériaux absorbants polyester

Caractéristiques environnementales • Aucune irritation de la peau et des yeux • Produit classe I selon Ökotex 100, • Recyclable (100% PET) • Pas d'odeur

- Sans aucun produit chimique (sans formaldehyde)
 Imputrescible, pas de prolifération des moisissures
 Ne dégage aucune particule volatile
 Pas d'émission de substances nocives (class A+)

Physical properties

Poids	g/m²	400 - 2000	
Densité	kg/m³	20 - 50	
Epaisseur	mm	10 – 50	
Réaction au feu	400 – 1000g	B-s1, d0 selon EN 13501-1	
Réaction au feu	2000g	B-s2, d0 selon EN 13501-1	
Absorption Acoustique (Salle de réverbération selon ISO 354)	20	of frequency	
Dimensions panneaux	-3	Standard:	
Largeur	cm	60 – 120	
Longueur	m	60 - 120 - 240	



VAT: BE 0454.276.239 www.daidalospeutz.be





NOISE LAB TEST REPORT Number A-2024LAB-021-1-45443_E

ANNEX 3: photographs of the test element or the test arrangement

Description of the assembly or drawing or photo

3 identical SlimBox baffles were randomly placed in the reverberation room according to ISO 354.

each object was suspended with the provided slings from Texdecor.

the suspension system in the reverberation room consisted of tripods with a horizontal wooden beam.

The suspension system was not absorbent and is acoustically reflective.

Care was taken to ensure that the objects were at least 1 m from any room boundary and at least 1 m from any microphone.

The objects were treated as individual objects and were arranged randomly, spaced at least 2 m apart.

Aobj [m²] was determined from measurements, with 3 identical baffles placed at two different measurement positions in the reverberation room.

Test position 1:



Test position 2:



Photo: suspension height 300 mm





Belgium
VAT: BE 0454.276.239
www.daidalospeutz.be



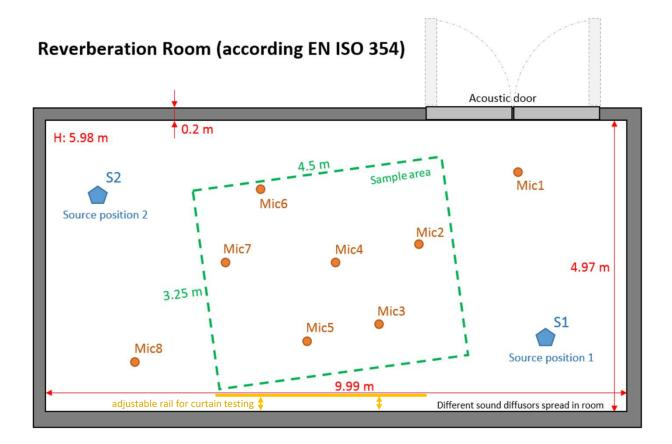


NOISE LAB TEST REPORT Number A-2024LAB-021-1-45443_E

ANNEX 4: Sketch of the test room

Daidalos Peutz Laboratory of Acoustics, Diksmuidesteenweg 17B/1, B-8830 Hooglede, Belgium

The test room was built and finished according ISO 354.



VAT: BE 0454.276.239 www.daidalospeutz.be





NOISE LAB TEST REPORT Number A-2022LAB-106-9-45050_E

Customer: Texdecor

> Rue d'Hem, 2 59780 Willems

France

Client: Contacts: Max Olivier Loubert

Noise lab: Els Meulemans

Tests: Measurement of sound absorption in the reverberation room

Product name: SlimBox Baffles (1120 x 260 x 40 mm) - 560 mm between the parallel rows - air cavity 230 mm

Normative references:

NBN EN ISO 354:2003 Acoustics - Measurement of sound absorption in a reverberation room

NBN EN ISO 11654:1997 NBN ISO 9613-1:1996

Acoustics - Sound absorbers for use in buildings - Rating of sound absorption Acoustics - Attenuation of sound during propagation outdoors -

part 1: Calculation of the absorption of sound by the atmosphere

ISO 12999-2:2020 Acoustics - Determination and application of measurement uncertainties in building acoustics

Part 2: Sound absorption

To perform the above measurements, the laboratory of Daidalos Peutz is accredited by BELAC, "The Belgian Accreditation Body", under the certificate nr N°451-TEST. The activities covered by this accreditation certificate are covered by the EA MLA.

BELAC is a signatory of all existing multilateral agreements and recognition agreements of International Laboratory Accreditation Cooperation (ILAC). In this way, reports issued by BELAC accredited bodies are internationally accredited.

Date and reference of the request: 8/10/2022 2022LAB-106 Date of receipt of the specimen(s): 4/05/2023 9 Date of construction: 4/05/2023 4/05/2023 Date of tests: Date of preparation of the test report: 25/09/2023

The measurements were carried out at Daidalos Peutz Laboratory for Acoustics at Hooglede, see appendix 1

This test report together with its annexes contains: pages and must be multiplied only in its entirety

Technical Manager,

Laboratory Engineer,

Paul Mees

Els Meulemans

Micentel

VAT: BE 0454.276.239 www.daidalospeutz.be





Report no.: A-2022LAB-106-9-45050_E

NOISE LAB TEST REPORT Number A-2022LAB-106-9-45050_E

MEASURING EQUIPMENT

Signal

Brüel & Kjaer - 4292: Omni Power Sound Source

Microphone system:

Brüel & Kjaer - 4189-L-001: 1/2" free field microphone prepolarized, inclusive 2669L TEDS

Brüel & Kjaer - 4189 : 1/2" free field microphone, 6Hz to 20kHz, prepolarized

Brüel & Kjaer - 2669 : 1/2" microphone preamplifier

Brüel & Kjaer - 4231 : Sound calibrator 94&114dB SPL-1000Hz, Fulfils IEC 60942(2003)Class1

Number of source positions: 2 (Different sound source positions at least 3m apart.

Number of microphone positions for each source position:

Number of measured decays curves:

8 The measurements shall be made with different microphone positions which are at least 1,5m apart, 2m from any sound source and 1m from

Total number of measurements with different positions any room surface and the test specimen.)

for microphone & source: 16

Signal processing

Brüel & Kjaer - 2716C : Power amplifier

Brüel & Kjaer - 3050-A-6/0: Signal generator, 6-ch. Inputmodule LAN-XI

Brüel & Kjaer - 3160-A-042: Signal generator, 4/2-ch. Input/output module LAN-XI

Brüel & Kjaer: PULSE Labshop Version 13.5

A PC with all necessary software

Reverberation room

Dimensions of the room: Total volume: 298,3 m³

 Length:
 9,99 m

 Width
 4,97 m

 Height
 5,98 m

 Volume door opening :
 1,32 m³

 Total area:
 279,9 m²

 $I_{max} = 12,65 \text{ m} < 1,9 \text{ V}^{1/3}$

In order to improve the diffusivity, the use of diffusers is necessary

The test specimen shall have a maximum area of 15,62 m², which depends on the room volume





NOISE LAB TEST REPORT Number A-2022LAB-106-9-45050_E

TEST METHOD

The tests were conducted in accordance with the provisions of the test method EN ISO354:2003. A detailed description of the test set up has been given in the figures of annex 1 of this report.

The measurement method can be simply descibed as follows:

Essence of the test is in measuring of the reverberation time in the empty reflecting room and in the same room with the test sample inside it. The sound-absorption properties of a material depend on how the material is mounted during the test. Annex B of ISO 354:2003 specifies several different standard mountings that shall be used during a test for sound absorption. Normally a test specimen is tested using only one of the specified mountings.

From these reverberation times, the equivalent sound absorption area of the test specimen, is calculated by using Sabine's equation. Measurement is carried out in ranges of 1/3 octave and interval from 100Hz to 5000Hz.

The equivalent sound absorption area of the empty reverberation room, A1, in square metres, shall be calculated using the formula (1):

$$A_1 = 55,3 \text{ V / } (c_1T_1) - 4Vm_1$$

 $[m^2]$ (1)

The equivalent sound absorption area of the reverberation room containing a test specimen, A2, in square metres, shall be calculated using the formula (2):

$$A_2 = 55,3 \text{ V} / (c_2 T_2) - 4 \text{Vm}_2$$

 $[m^2]$ (2)

The equivalent sound absorption area of the test specimen, AT, in square metres, shall be calculated using the formula (3):

$$A_T = A_2 - A_1 = 55.3 \text{ V} (1/c_2T_2 - 1/c_1T_1) - 4V(m_2 - m_1)$$
 [m²] (3

The sound absorption coefficient of a plane absorber or a specified array of test objects shall be calculated using the formula (4):

	α _S	= A _T / S	(4)
whereas:	A_1	=	The equivalent sound absorption area of the empty reverberation room in square metres
	A_2	=	The equivalent sound absorption area of the reverberation room containing a test specimen in square metres
	V	=	volume , in cubic metres, of the empty reverberation room [m³]
	c_1,c_2	=	the propagation speed of sound in air, in [m/s], calculated using the formula
			(in function of the temperature in the room during the test) c=331 + 0,6 t
	T ₁	=	the reverberation time, in seconds, of the empty reverberation room
	T_2	=	the reverberation time, in seconds, of the reverberation room after the test specimen has been introduced
	m_1, m_2	=	the power attenuation coefficient, in reciprocal metres, calculated according to ISO 9613-1:1993
	A_T	=	The equivalent sound absorption area of the test specimen in square metres
	S	=	the area, in square metres, covered by the test specimen
	α_{s}	=	the sound absorption coefficient

SPECIAL MEASUREMENT CONDITIONS

-	
-	
-	
-	
-	
	n/a

VAT: BE 0454.276.239 www.daidalospeutz.be





NOISE LAB TEST REPORT Number A-2022LAB-106-9-45050_E

RATING OF SOUND ABSORPTION

α_D PRACTICAL SOUND ABSORPTION COEFFICIENT

Frequency-dependent value of the sound absorption coefficient which is based on measurements on one-third-octave bands in accordance with ISO 354 and which is calculated in octave bands in accordance with the standard ISO 11654:1997.

The practical sound absorption coefficient, api, for each octave band i, is calculated from the arithmetic mean value of the three one-third octave sound absorption coefficients within the octave. The mean value is calculated to the second decimal and rounded in steps of 0,05 and maximized to 1,00 for rounded mean values > 1,00

α_w Weighted sound absorption coefficient

The weighted sound absorption coefficient is determined as a single number value from the practical sound absorption coefficients from 250 Hz to 4000 Hz. The practical sound absorption coefficient is calculated according to ISO 11654:1997.

Single-number frequency-independent value which equals the value of the reference curve at 500 Hz after shifting is as specified in the standard ISO 11654:1997.

SHAPE INDICATORS, L,M,H

Whenever a practical sound absorption coefficient api exceeds the value of the shifted reference curve by 0,25 or more, one or more shape indicators shall be added, in parantheses, to the aw value.

If the excess absorption occurs at 250 Hz, use the notation L.

If the excess absorption occurs at 500 Hz or 1000 Hz, use the notation M.

If the excess absorption occurs at 2000 Hz or 4000 Hz, use the notation H.

NRC NOISE REDUCTION COEFFICIENT

The NRC is a single-number index determined in a lab test and used for rating how absorptive a particular material is. This industry standard ranges from zero (perfectly reflective) to 1 (perfectly absorptive). It is simply the average of the mid-frequency sound absorption coefficients (250, 500, 1000 and 2000 Hertz) rounded to the nearest 5%.

SAA SOUND ABSORPTION AVERAGE

NRC is being replaced by the Sound Absorption Average (SAA), which is described in the current ASTM C423-17. The SAA is a single-number rating of sound absorption properties of a material similar to NRC, except that the sound absorption values employed in the averaging are taken at the twelve one-third octave bands from 200 Hz to 2500 Hz, inclusive, and rounding is to the nearest multiple of 0.01.

The NRC and SAA results are not within the scope of the accreditation.

Test results related to tested object only. The test results should not be considered as material constants, the absorption depends not only on the material itself. The method of construction, the size of the material surface and its place in the room, affect the sound absorption characteristics of the test element.

ACCURACY

The accuracy of the absorption coefficients as calculated can be expressed in terms of repeatability of measured reverberation times (tests within one laboratory) and reproducibility (between various laboratories)

The expanded uncertainty under reproducibility conditions, U, is calculated in accordance to the standard ISO 12999-2 for the confidence level of 95%, used the coverage factor k=2

U = u*k

met u = uncertainty under reproducibility conditions

k = coverage factor (k=2 for a confidence level of 95%)

U = expanded uncertainty under reproducibility conditions

This standard specifies how to calculate:

- the uncertainty of sound absoption coefficients and equivalent sound absorption areas measured according to ISO 354
- the uncertainty of the practical and weighted sound absorption coefficients determined according to ISO 11654

The numbers given are derived form inter-laboratory measurements with different types of test specimens including suspended ceilings, mineral wool, foams.

Template: blanco_report_belac_ISO354_alpha v18_20220301

Report no.: A-2022LAB-106-9-45050_E

Daidalos Peutz bouwfysisch ingenieursbureau Vital Decosterstraat 67A – bus 1

B-3000 Leuven Belgium

VAT: BE 0454.276.239 www.daidalospeutz.be





Test date: 4/05/2023

NOISE LAB TEST REPORT Number A-2022LAB-106-9-45050_E

α_s

SOUND ABSORPTION COEFFICIENT

EN ISO 354:2003 Acoustics - Measurement of sound absorption in a reverberation room
EN ISO 11654:1997 Acoustics - Sound absorbers for use in buildings - Rating of sound absorption

ISO 12999-2:2020 Acoustics - Determination and application of measurement uncertainties in building acoustics - Part 2: sound absorption

 Identification number of test element:
 9

 Name of test institute:
 Daidalos Peutz Laboratory of Acoustics, Hooglede, Belgium

Reverberation room: $V = 298.3 \text{ m}^3 \text{ S}_{tot} = 279.9 \text{ m}^2$

Room conditions during measurements: Empty room With testelement °C T = 17,4 18.7 Temperature: Atmospheric pressure: p = 102,1 101,1 kPa Relative humidity: $h_r =$ 60 58

Type of test element: Plane absorber

Construction characteristics: Mounting type in line with ISO354 Annex B: Type J mounting (array of baffles or pads)

Area of test element: 10,0 m²
Total thickness: 490 mm
Number of layers,including air spaces: 2

Connection of layers: The baffles were arranged in 5 parallel rows and there was

no airspace between the single baffles in a row.

There was an airspace of 230 mm between the baffles and the floor of the reverberation room.

f(Hz)	T ₁ (s)	T ₂ (s)	αs	±U (k=2)		1,20 ⊤															
50					1	1,10										α _s cı				-	- ∐
63						_,										α _p v	alues ted $lpha_{_{w}}$	rof-	curvo		
80						1,00		-		\rightarrow	-	\rightarrow	-	-	L	311111	ieu u _v	,161-0	Luive	$\overline{}$	ŢН
100	9,86	9,07	0,04	± 0,05																	
125	8,02	6,16	0,18	± 0,09		0,90						_	_	_						+	
160	7,58	5,96	0,17	± 0,08	1																
200	7,92	5,99	0,19	± 0,07	sound absorption index $lpha_s$	0,80															
250	8,55	5,83	0,26	± 0,08	g G	0,70															
315	8,76	5,74	0,29	± 0,07	. <u>=</u>	0,70													T	Τ	
400	8,01	5,24	0,32	± 0,07	읉	0,60									_	4					
500	7,87	4,66	0,42	± 0,07	Sorp	, l															
630	8,00	4,40	0,49	± 0,07	ap	0,50						_		$\overline{}$						-	
800	7,85	4,15	0,54	± 0,07	ဋ									+	_	_		\rightarrow			
1000	7,86	4,00	0,59	± 0,08	SOI	0,40								_						\leftarrow	
1250	7,39	3,72	0,64	± 0,08	1	0.20														`	1
1600	6,50	3,38	0,68	± 0,08		0,30															
2000	5,75	3,11	0,71	± 0,08		0,20															
2500	4,77	2,81	0,70	± 0,07	1	0,20			T												
3150	3,96	2,50	0,71	± 0,07		0,10	/	-				_	_		_	_		_	_		
4000	3,19	2,17	0,71	± 0,07																	
5000	2,55	1,85	0,72	± 0,07]	0,00 ∓														 	
f(Hz)	α_{p}	±U (k=2)				100	125	160	200	315	400	500	630	800	1000	1250	1600	2000	2500	3150	4000
125	0,15		Ĭ											(U-)		• •		• •	• •		,
250	0,25	± 0,06											ī	(Hz)							
500	0,40	± 0,08												_							
1000	0,60	± 0,08		$\alpha_w = 0.45$		(H)*	± 0,07	(k=2)					1			NRC		0,5		
2000	0,70	± 0,08		Sound ab	sorption	n class:	D							┙		L	SAA:	=	0,49	**	
4000	0,70	± 0,10												* It i	s strone	glv reco	ommeno	ded to	use this	single-	

Requested by: Texdecor,Rue d'Hem, 2,59780 Willems TESTELEMENT: (product name, for details see Annex 2)

SlimBox Baffles (1120 x 260 x 40 mm) - 560 mm between the parallel rows - air cavity 230 mm

* It is strongly recommended to use this singlenumber rating in combination with the complete sound absorption coefficient curve ** These results are not within the scope of the accreditation

VAT: BE 0454.276.239 www.daidalospeutz.be





NOISE LAB TEST REPORT Number A-2022LAB-106-9-45050_E

ANNEX 1: Description test items by manufacturer

The test sample description given by manufacturer is checked visually as good as possible by the laboratory.

The correspondence between the test element and the commercialized product is the sole responsibility of the manufacturer

Texdecor - SlimBox Baffle manufacturer: Texdecor Type : acoustic baffle application : ceiling

composition: Slimbox baffles are made of PET. (coating and acoustic fleece) 60% coming from recycled plastic bottles

The acoustic SlimBox Baffles are produced without frame and are ceiling-mounted vertically.

With a total thickness of 40 mm, the 9 mm PET on the surface combined with acoustic molleton (450 g/m², thickness +/- 22,5 mm) dimensions: 1120 x 260 x 40 mm



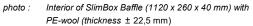




photo: detail of the SlimBox Baffle assembly during the test set-up.



photo: detail of the Slimbox Baffle





Report no.: A-2022LAB-106-9-45050_E

NOISE LAB TEST REPORT Number A-2022LAB-106-9-45050_E

ANNEX 2: Technical datasheet

www.daidalospeutz.be

The test sample description given by manufacturer is checked visually as good as possible by the laboratory.

The correspondence between the test element and the commercialized product is the sole responsibility of the manufacturer

Further information can be obtained directly from the manufacturer.

VAT: BE 0454.276.239 www.daidalospeutz.be





NOISE LAB TEST REPORT Number A-2022LAB-106-9-45050_E

ANNEX 3: photographs of the test element or the test arrangement

Description of the assembly or drawing or photo

The baffles (1120 x 260 x 40 mm) were aranged in five parallel rows. Each row contains three baffles and there was no airspace between the single baffles in a row.

The distance, "d", between each row was 560 mm. There was an airspace of 230 mm between the baffles and the floor of the reverberation room. The array of baffles was surrounded by a non-absorptive wooden frame, with a height of 500 mm, in line with the "well approach - type J mounting" of the standard ISO354.

The part of the wooden frame perpendicular to the rows of baffles flush with the ends of the baffles.

The part of the wooden frame parrallel to the absorptive area of the baffles was 280 mm (d/2) from the centreline of the nearest row of baffles, where d is the distance between the parallel rows.



 $\it photo: Empty\ reverberation\ room\ with\ non-absorbent\ frame\ for\ measurement\ setup$



photo: total measurement setup



photo: detail of the measurement setup

VAT: BE 0454.276.239 www.daidalospeutz.be





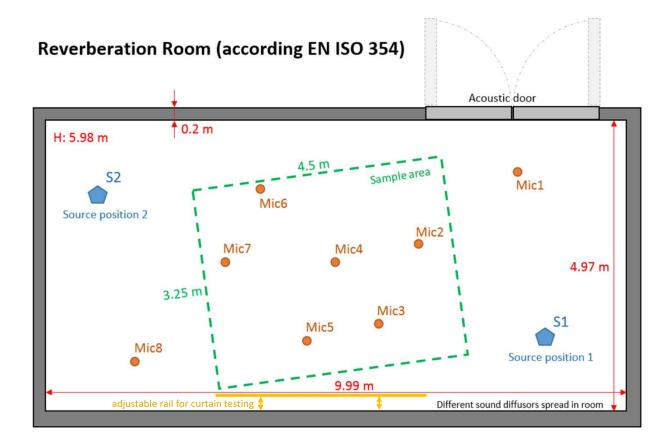
Report no.: A-2022LAB-106-9-45050_E

NOISE LAB TEST REPORT Number A-2022LAB-106-9-45050_E

ANNEX 4: Sketch of the test room

Daidalos Peutz Laboratory of Acoustics, Diksmuidesteenweg 17B/1, B-8830 Hooglede, Belgium

The test room was built and finished according ISO 354.



VAT: BE 0454.276.239 www.daidalospeutz.be





NOISE LAB TEST REPORT Number A-2022LAB-106-12-13-45104_E

Customer: Texdecor

Rue d'Hem, 2 59780 Willems France

Contacts : Client : Max Olivier Loubert
Noise lab : Els Meulemans

Tests: Measurement of sound absorption in the reverberation room

Product name : SlimBox Baffles (1120 x 260 x 40 mm) - spacing of 250 mm and spacing of 500 mm

Normative references:

NBN EN ISO 354:2003 Acoustics - Measurement of sound absorption in a reverberation room

NBN EN ISO 11654:1997 Acoustics - Sound absorbers for use in buildings - Rating of sound absorption

NBN ISO 9613-1:1996 Acoustics - Attenuation of sound during propagation outdoors -

part 1 : Calculation of the absorption of sound by the atmosphere

ISO 12999-2:2020 Acoustics - Determination and application of measurement uncertainties in building acoustics

Part 2: Sound absorption

To perform the above measurements, the laboratory of Daidalos Peutz is accredited by BELAC, "The Belgian Accreditation Body", under the certificate nr N°451-TEST. The activities covered by this accreditation certificate are covered by the EA MLA.

BELAC is a signatory of all existing multilateral agreements and recognition agreements of International Laboratory Accreditation Cooperation (ILAC). In this way, reports issued by BELAC accredited bodies are internationally accredited.

 Date and reference of the request:
 8/10/2022
 2022LAB-106

 Date of receipt of the specimen(s):
 4/05/2023
 till
 27/06/2023

 Date of construction:
 27/06/2023
 till
 27/06/2023

 Date of tests:
 27/06/2023
 till
 27/06/2023

 Date of preparation of the test report:
 25/09/2023
 25/09/2023

The measurements were carried out at Daidalos Peutz Laboratory for Acoustics at Hooglede, see appendix 1
This test report together with its annexes contains:

11 pages and must be multiplied only in its entirety

Technical Manager,

Paul Mees

Laboratory Engineer,

Els Meulemans

Micenth?

VAT: BE 0454.276.239 www.daidalospeutz.be





Report no.: A-2022LAB-106-12-13-45104_E

NOISE LAB TEST REPORT Number A-2022LAB-106-12-13-45104_E

MEASURING EQUIPMENT

<u>Signal</u>

Brüel & Kjaer - 4292: Omni Power Sound Source

Microphone system:

Brüel & Kjaer - 4189-L-001: 1/2" free field microphone prepolarized, inclusive 2669L TEDS

Brüel & Kjaer - 4189 : 1/2" free field microphone, 6Hz to 20kHz, prepolarized

Brüel & Kjaer - 2669 : 1/2" microphone preamplifier

Brüel & Kjaer - 4231 : Sound calibrator 94&114dB SPL-1000Hz, Fulfils IEC 60942(2003)Class1

Number of source positions: 2 (Different sound source positions at least 3m apart.

Number of microphone positions for each source position:

Number of measured decays curves:

8 The measurements shall be made with different microphone positions which are at least 1,5m apart, 2m from any sound source and 1m from

Total number of measurements with different positions any room surface and the test specimen.)

for microphone & source: 16

Signal processing

Brüel & Kjaer - 2716C : Power amplifier

Brüel & Kjaer - 3050-A-6/0: Signal generator, 6-ch. Inputmodule LAN-XI

Brüel & Kjaer - 3160-A-042: Signal generator, 4/2-ch. Input/output module LAN-XI

Brüel & Kjaer: PULSE Labshop Version 13.5

A PC with all necessary software

Reverberation room

Dimensions of the room: Total volume: 298,3 m³

 $I_{max} = 12,65 \text{ m} < 1,9 \text{ V}^{1/3}$

In order to improve the diffusivity, the use of diffusers is necessary

The test specimen shall have a maximum area of 15,62 m², which depends on the room volume







NOISE LAB TEST REPORT Number A-2022LAB-106-12-13-45104_E

TEST METHOD

The tests were conducted in accordance with the provisions of the test method EN ISO354:2003. A detailed description of the test set up has been given in the figures of annex 1 of this report.

The measurement method can be simply descibed as follows:

Essence of the test is in measuring of the reverberation time in the empty reflecting room and in the same room with the test sample inside it. The sound-absorption properties of a material depend on how the material is mounted during the test. Annex B of ISO 354:2003 specifies several different standard mountings that shall be used during a test for sound absorption. Normally a test specimen is tested using only one of the specified mountings.

From these reverberation times, the equivalent sound absorption area of the test specimen, is calculated by using Sabine's equation. Measurement is carried out in ranges of 1/3 octave and interval from 100Hz to 5000Hz.

The equivalent sound absorption area of the empty reverberation room, A1, in square metres, shall be calculated using the formula (1):

$$A_1 = 55.3 \text{ V} / (c_1 T_1) - 4 \text{Vm}_1$$
 [m²] (1)

The equivalent sound absorption area of the reverberation room containing a test specimen, A2, in square metres, shall be calculated using the formula (2):

$$A_2 = 55.3 \text{ V} / (c_2 T_2) - 4 \text{Vm}_2$$
 [m²] (2)

The equivalent sound absorption area of the test specimen, AT, in square metres, shall be calculated using the formula (3):

$$A_T = A_2 - A_1 = 55,3 \text{ V } (1/c_2T_2-1/c_1T_1) - 4V(m_2-m_1)$$
 [m²] (3

The sound absorption coefficient of a plane absorber or a specified array of test objects shall be calculated using the formula (4):

ſ	$\alpha_S = A_T / S$	(4) NOTE	For discrete objects A $_{obj}$ is used instead of α $_{s}$
			For a specific array of objects the result is given as α_{s}

The equivalent sound absorption area of discrete absorbers or individual objects shall be calculated using the formula (5):

·	$A_{obj} = A_T$	/ n	where n is the number of tested objects (5)
whereas:	A ₁	=	The equivalent sound absorption area of the empty reverberation room in square metres
	A_2	=	The equivalent sound absorption area of the reverberation room containing a test specimen in square metres
	V	=	volume , in cubic metres, of the empty reverberation room [m³]
	c_1,c_2	=	the propagation speed of sound in air, in [m/s], calculated using the formula
			(in function of the temperature in the room during the test) c=331 + 0,6 t with t = the air temperature in degrees Celsius for temperatures in the range of 15°C to 30°C
	T ₁	=	the reverberation time, in seconds, of the empty reverberation room
	T ₂	=	the reverberation time, in seconds, of the reverberation room after the test specimen has been introduced
	m_1, m_2	=	the power attenuation coefficient, in reciprocal metres, calculated according to ISO 9613-1:1993
	A_{T}	=	The equivalent sound absorption area of the test specimen in square metres
	S	=	the area, in square metres, covered by the test specimen
	α_{s}	=	the sound absorption coefficient
	A_{obj}	=	the equivalent sound absorption area per object
	n	=	the number of tested discrete or individual objects

SPECIAL MEASUREMENT CONDITIONS

-			
-			
-			
-			
-			
	n/a		

VAT: BE 0454.276.239 www.daidalospeutz.be





NOISE LAB TEST REPORT Number A-2022LAB-106-12-13-45104_E

RATING OF SOUND ABSORPTION

${f A}_{ m obi}$ Equivalent sound absorption area per object

Frequency-dependent value of the sound absorption coefficient which is based on measurements on one-third-octave bands in accordance with ISO 354 and which is calculated in octave bands in accordance with the standard ISO 11654:1997.

The equivalent sound absorption area for each octave band i, is calculated from the arithmetic mean value of the three one-third octave sound absorption coefficients within the octave. In line with the standard ISO 354, the mean value is calculated to the first decimal.

α_{w} Weighted sound absorption coefficient

The weighted sound absorption coefficient is determined as a single number value from the practical sound absorption coefficients from 250 Hz to 4000 Hz. The practical sound absorption coefficient is calculated according to ISO 11654:1997. Single-number frequency-independent value which equals the value of the reference curve at 500 Hz after shifting is as specified in the standard ISO 11654:1997.

But an individual object is NOT evaluated with the standard ISO 11654, both in terms of the single-number value and the absorption class.

Test results related to tested object only. The test results should not be considered as material constants, the absorption depends not only on the material itself. The method of construction, the size of the material surface and its place in the room, affect the sound absorption characteristics of the test element.

ACCURACY

The accuracy of the absorption coefficients as calculated can be expressed in terms of repeatability of measured reverberation times (tests within one laboratory) and reproducibility (between various laboratories)

The relative standard deviation of the reverberation time T20, evaluated over a 20dB decay range, can be estimated by the following formula (see 8.2.2. van ISO 354:2003)

These relative standard deviations of the reverberation time T20 were calculated and illustrated in annex 1.

The reproducibility of absorption coefficient measurement is still under investigation

The specific value of uncertainty is available on request

Template: blanco_report_belac_ISO354_Aobj_multi v18_20220301

Report no.: A-2022LAB-106-12-13-45104_E

Belgium VAT: BE 0454.276.239 www.daidalospeutz.be





NOISE LAB TEST REPORT Number A-2022LAB-106-12-13-45104_E

1. A_{obj}

EQUIVALENT SOUND ABSORPTION AREA PER OBJECT

EN ISO 354:2003 Acoustics - Measurement of sound absorption in a reverberation room
EN ISO 11654:1997 Acoustics - Sound absorbers for use in buildings - Rating of sound absorption

Identification number of test element: 12 Test date: 27/06/2023

Name of test institute: Daidalos Peutz Laboratory of Acoustics, Hooglede, Belgium

Reverberation room: $V = 298.3 \text{ m}^3$ $S_{tot} = 279.9 \text{ m}^2$

 $h_r =$

Room conditions during measurements:Empty roomWith testelementTemperature:T =22,622,6 $^{\circ}$ CAtmospheric pressure:p =101,5101,8kPa

Type of test element: Discrete object

Construction characteristics:

Relative humidity:

Number of tested objects 2
Number of location setups in the reverberation room 2

68

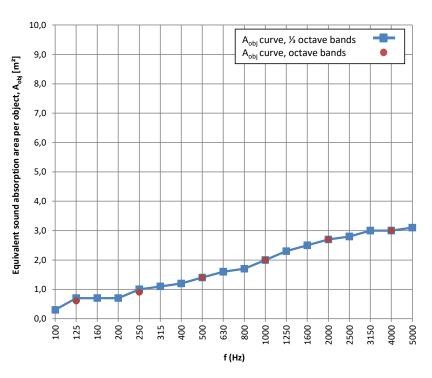
Test setup:

SlimBox Baffles - grille with 6 baffles - spacing of 250 mm - suspension height 200 mm One object = 1 grille with 6 Slimbox Baffles $(1120 \times 260 \times 40 \text{ mm})$ - spacing of 250 mm

65,7

f(Hz)	T ₁ (s)	T ₂ (s)	A _{obj} [m²]	δ95 (Aobj)
50				
63				
80				
100	9,75	8,68	0,3	0,10
125	9,54	7,55	0,7	0,10
160	8,44	6,83	0,7	0,10
200	9,05	7,05	0,7	0,09
250	9,27	6,67	1,0	0,08
315	9,12	6,40	1,1	0,08
400	8,83	6,09	1,2	0,07
500	8,47	5,70	1,4	0,07
630	8,39	5,38	1,6	0,07
800	7,90	5,08	1,7	0,07
1000	8,00	4,82	2,0	0,06
1250	7,72	4,46	2,3	0,06
1600	7,00	4,01	2,5	0,06
2000	6,32	3,67	2,7	0,07
2500	5,51	3,33	2,8	0,07
3150	4,73	2,96	3,0	0,07
4000	3,92	2,61	3,0	0,08
5000	3,24	2,25	3,1	0,09

f(Hz)	A _{obj} [m²]
125	0,6
250	0,9
500	1,4
1000	2,0
2000	2,7
4000	3,0



Note: an individual object is not evaluated according to $\,$ ISO 11654 $(\alpha_w$ and class)

Report no.: A-2022LAB-106-12-13-45104_E

Requested by: Texdecor,Rue d'Hem, 2,59780 Willems TESTELEMENT: (product name, for details see Annex 2)

SlimBox Baffles - grille with 6 baffles - spacing of 250 mm - suspension height 200 mm

Belgium VAT: BE 0454.276.239 www.daidalospeutz.be





NOISE LAB TEST REPORT Number A-2022LAB-106-12-13-45104_E

2. A_{obj}

EQUIVALENT SOUND ABSORPTION AREA PER OBJECT

EN ISO 354:2003 Acoustics - Measurement of sound absorption in a reverberation room
EN ISO 11654:1997 Acoustics - Sound absorbers for use in buildings - Rating of sound absorption

Identification number of test element: 13 Test date: 27/06/2023

Name of test institute : Daidalos Peutz Laboratory of Acoustics, Hooglede, Belgium

Reverberation room: $V = 298.3 \text{ m}^3 \text{ S}_{tot} = 279.9 \text{ m}^2$

Room conditions during measurements: Empty room With testelement 22,6 °C Temperature: T =22,6 Atmospheric pressure: p = 101,5 101,8 kPa 68 65,6 Relative humidity: $h_r =$ %

Type of test element: Discrete object

Construction characteristics:

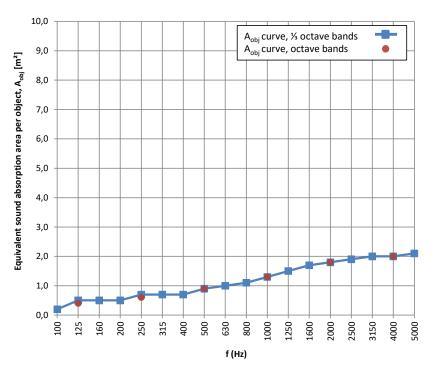
Number of tested objects 2
Number of location setups in the reverberation room 2

Test setup: SlimBox Baffles - grille with

SlimBox Baffles - grille with 3 baffles - spacing of 500 mm $\,$ - suspension height 200 mm One object = 1 grille with 3 Slimbox Baffles (1120 x 260 x 40 mm) - spacing of 500 mm

f(Hz)	T ₁ (s)	T ₂ (s)	A _{obj} [m²]	δ95 (Aobj)
50				
63				
80				
100	9,75	9,09	0,2	0,09
125	9,54	8,00	0,5	0,10
160	8,44	7,28	0,5	0,10
200	9,05	7,66	0,5	0,08
250	9,27	7,30	0,7	0,07
315	9,12	7,18	0,7	0,07
400	8,83	6,93	0,7	0,06
500	8,47	6,47	0,9	0,06
630	8,39	6,13	1,0	0,06
800	7,90	5,74	1,1	0,06
1000	8,00	5,52	1,3	0,05
1250	7,72	5,18	1,5	0,05
1600	7,00	4,69	1,7	0,05
2000	6,32	4,26	1,8	0,06
2500	5,51	3,81	1,9	0,06
3150	4,73	3,36	2,0	0,06
4000	3,92	2,92	2,0	0,07
5000	3,24	2,50	2,1	0,08
		ı		

f(Hz)	A _{obj} [m²]
125	0,4
250	0,6
500	0,9
1000	1,3
2000	1,8
4000	2,0



Note: an individual object is not evaluated according to $\,$ ISO 11654 (α_w and class)

Requested by: Texdecor,Rue d'Hem, 2,59780 Willems TESTELEMENT: (product name, for details see Annex 2)

SlimBox Baffles - grille with 3 baffles - spacing of 500 mm - suspension height 200 mm

VAT: BE 0454.276.239 www.daidalospeutz.be





NOISE LAB TEST REPORT Number A-2022LAB-106-12-13-45104_E

ANNEX 1: PRECISION

The relative standard deviation of the reverberation time T20

 ϵ_{20} = The relative standard deviation of the reverberation time T20, evaluated over a 20dB decay range, can be estimated by the following formula (see 8.2.2. van ISO 354:2003)

$$\varepsilon_{20}(T) = T \sqrt{\frac{2,42 + \frac{3,59}{N}}{f T}}$$

 $T_1(s) =$ reverberation time of the empty room

 $T_2(s) =$ reverberation time of the reverberation room after with the test specimen

f (Hz) = centre frequency of the one-third-octave band

N = number of decay curves evaluated

The relative standard deviation of the sound absorption coefficient

 $\epsilon(A_{obj})$ = The relative standard deviation of tThe relative standard deviation of the sound absorption coefficient

$$\varepsilon(A_{obj}) = \frac{55,3 V}{c S} \sqrt{\left(\frac{\varepsilon_{20}(T_2)}{T_2^2}\right)^2 + \left(\frac{\varepsilon_{20}(T_1)}{T_1^2}\right)^2}$$

 δ_{95} (A_{obj}) = 95% confidence interval

95% confidence interval

$$\delta_{95}(A_{obj}) = \frac{1,96 \ \epsilon(\alpha)}{\sqrt{N}}$$

 $T_1(s)$ = reverberation time of the empty room

 $T_2(s)$ = reverberation time of the reverberation room after with the test specimen

V = Volume of the reverberation room

c = the propagation speed of sound in air

N = number of decay curves evaluated

S = the area, in square metres, covered by the test specimen

Template: blanco_report_belac_ISO354_Aobj_multi v18_20220301

Report no.: A-2022LAB-106-12-13-45104_E

VAT: BE 0454.276.239 www.daidalospeutz.be





NOISE LAB TEST REPORT Number A-2022LAB-106-12-13-45104_E

ANNEX 2: Description test items by manufacturer

The test sample description given by manufacturer is checked visually as good as possible by the laboratory.

The correspondence between the test element and the commercialized product is the sole responsibility of the manufacturer

Texdecor - SlimBox Baffle manufacturer: Texdecor Type : acoustic baffle

application : ceiling

composition: Slimbox baffles are made of PET. (coating and acoustic fleece) 60% coming from recycled plastic bottles

The acoustic SlimBox Baffles are produced without frame, suspended on U-shaped rails and mounted vertically on the ceiling.

With a total thickness of 40 mm, the 9 mm PET on the surface combined with acoustic molleton (450 g/m², thickness +/- 22,5 mm)

dimensions of one baffle : 1120 x 260 x 40 mm

For test 12: one object = 1 grille with 6 Slimbox Baffles suspended on U-shaped rails with a spacing of 250 mm between the centres (suspension points) of the baffles

For test 13 : one object = 1 grille with 3 Slimbox Baffles suspended on U-shaped rails with a spacing of 500 mm between the centres (suspension points) of the baffles



photo : interior of the SlimBox Baffle (1120 x 260 x 40 mm) with PE fleece (thickness +/- 22,5mm)





Photo Test n° 12 : one objet = 1 grid with 6 Slimbox Baffles suspended from U-shaped rails with 250 mm spacing between the centres (suspension points) of the baffles





Photo Test n° 13 : one objet = 1 grid with 3 Slimbox Baffles suspended from U-shaped rails with 500 mm spacing between the centres (suspension points) of the baffles





NOISE LAB TEST REPORT Number A-2022LAB-106-12-13-45104_E

ANNEX 3: Technical datasheet

www.daidalospeutz.be

The test sample description given by manufacturer is checked visually as good as possible by the laboratory.

The correspondence between the test element and the commercialized product is the sole responsibility of the manufacturer

Further information can be obtained directly from the manufacturer.

VAT: BE 0454.276.239 www.daidalospeutz.be





NOISE LAB TEST REPORT Number A-2022LAB-106-12-13-45104_E

ANNEX 4: photographs of the test element or the test arrangement

Description of the assembly or drawing or photo

Two grilles were tested as individual objects, arranged randomly in the reverberation room, spaced of at least 2m apart, in accordance with ISO 354.

In test number 12, one object = 1 grille with 6 Slimbox Baffles (1120 x 260 x 40 mm) - spacing of 250 mm In test number 13, one object = 1 grille with 3 Slimbox Baffles (1120 x 260 x 40 mm) - spacing of 500 mm

For the first measurement 2 elements were randomly hung on a separate frame in the reverberation room on the first positions. During the following measurement the 2 same elements hung on different random positions. The results were averaged.

Suspension height: 200 mm from the floor of the reverberation room and lower edge of the Slimbox Baffles



photo: Test n°12: 1 grille with 6 Slimbox Baffles



photo: Test n°12: test set-up on position 1



photo: Test n°13: 1 grille with 3 Slimbox Baffles



photo: Test n°13: test set-up on position 1



photo: Test n°12: test set-up on position 2 photo: Test n°13: test set-up on position 2



Photo: detail of the suspension height of 200 mm in test 12 and 13

VAT: BE 0454.276.239 www.daidalospeutz.be





NOISE LAB TEST REPORT Number A-2022LAB-106-12-13-45104_E

ANNEX 5: Sketch of the test room

Daidalos Peutz Laboratory of Acoustics, Diksmuidesteenweg 17B/1, B-8830 Hooglede, Belgium

The test room was built and finished according ISO 354.

