texdecor

Creator of decorative acoustic solutions





SlimDeco

Botanic inspiration | Custom made





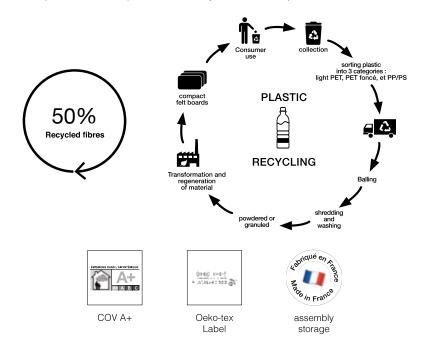
Advantages	4
Colour range SlimColor	6
Botanical inspiration	8
LED Lighting	16
Rounds	18
Custom-made	22
Acoustic curves	25
Finishes	26

Banana Leaves L with LED Green ref 9162 04 29 Beige ref 9162 02 18 Ceiling hung with slings Leaf bouquet Philodendron S Green ref 9162 04 29 Beige ref 9162 02 18 Wall mounted on 3D arm



ENVIRONMENT

Compact PET felt composed of 50% recycled fibres from plastic bottles.



INSPIRED BY NATURE

3 models of leaves in 3 sizes: S,M,L

8 formats to coordinate to customise your acoustic decor

15 colours and multiple combinations

STYLISH AND FUNCTIONAL FIXINGS

 $\sqrt{3}$ 3 in 1 sling : aesthetic, simple and easy to fix to the ceiling, easy to tilt the panel

Rotating 3D arm to give the leaves movement and make them airborne

LED LIGHTING

Installation of flexible neon LED Creating decorative veining Adds to the lighting and ambiance of the space Ready-to-install lighting



CUSTOMISED SHAPES

Customise your acoustic panels ! Our workshop can cut your own shapes for walls or ceilings


A HIGH-PERFORMANCE PRODUCT

- •) αw 0.40 0.85 / NRC 0.6 0.8, depending on the set-up
- 🧮 Excellent fire-rating B s2 d0
- Shock-resistant

Care : cleaning using a vacuum and a damp cloth.

Carpet cleaning using a vacuum and a damp cloth. Carpet cleaning products may be used for stubborn stains.

> Customised shapes Turquoise ref 9162 05 33 Pasted to wall





SlimColor

Range of 15 plain or marbled colours. 9mm thickness compact felt.

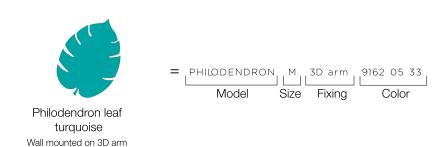


available on request at www.texdecor.com/en/



* lighting option not available

How to create your reference ?



Rounds Black ref 9162 12 01 Turquoise ref 9162 05 33 Yellow ref 9162 03 54 Wall mounted on 3D arm

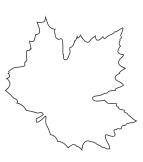


Leaves

3 models







Maple

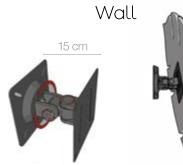




Available in 3 sizes : S, M, L

8 formats of botanical shapes to coordinate creating daring decors

Stylish and functional fixings





Rotating 3D arm to give the leaves movement and make them airborne 15cm plenum to optimise acoustic absorption Ceiling



+ aesthetic + easy and quick to install easy to tilt the leaves

Natural lighting !



Flexible neon LED creates the leaf's veining Add to the lighting and ambiance of the space Ready to install lighting

> Leaf bouquet Philodendron S Green ref 9162 04 29 Beige ref 9162 02 18 Wall mounted on 3D arm





SlimDeco | Botanical inspiration

Philodendron





αw 0.85 NRC 0.8 ·) $S \ 0.19 \ m^2$ EAA M 0.71 m² L 1.19 m²

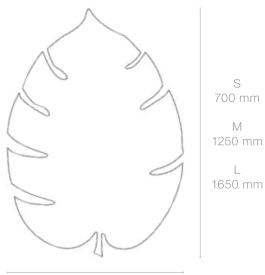
FIXINGS Wall S, M Ceiling M, L



S 700 mm

Μ

L



S 500 mm - M 900 mm - L 1150 mm

Philodendron

Bouquet of Leaves Philodendron S Green ref 9162 04 29 Beige ref 9162 02 18 Wall-mounted on 3D arm




SlimDeco | Botanical inspiration





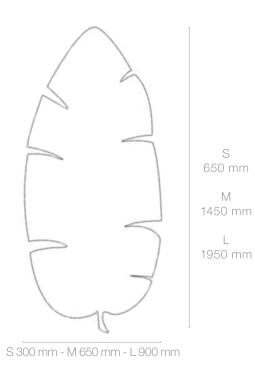
INSPIRATION

Banana Leaves L, Green ref 04 29, Beige ref 02 18 Ceiling-mounted with slings Banana Leaves S, Green ref 04 29, Beige ref 02 18 Wall-mounted on 3D arm









Banana

Banana Leaves L with LED Green ref 9162 04 29 Beige ref 9162 02 18 Ceiling-mounted with slings



SlimDeco | Botanical inspiration

Maple



INSPIRATION

Maple Leaves White ref 10 51, Red ref 08 14 Ceiling-mounted with slings



EAA S 0.18 m² M 0.72 m²

•)

FIXING Wall S, M

Μ

Ceiling





S 550 mm Μ

1150 mm

S 650 mm - M 1200 mm

Maple

Maple Leaves Green ref 9162 04 29 Orange ref 9162 07 20 Red ref 9162 08 14 Ceiling-mounted with slings and wall-mounted on 3D arm


Lighting

Ambiant lighting ! A ready-to-install solution

Characteristics :

Flexible neon LED : L 8 mm x H 15 mm Length depending on the leaf model: 315, 715, 815, 1115mm Colour warmth : 2700 Kelvin / warm white Lumens : 500 to 700 according to CCT Beam angle : 120° Dimmable neon LED for variable luminosity Wattage : 15W / metre

15mm 8mm





OPTION DETAILS

Available for the following formats and fixings :

Μ

















Ceiling

Ceiling

Not available for wall mounting

Banana Leaf L, LED option Beige ref 9162 02 18



Rounds

A playful and sunny decor to brighten your surroundings



INSPIRATION

Rounds 850 mm and 600 mm Turquoise blue ref 9162 02 44 and black ref 9162 11 56 Wall-mounted on 3D arm




Rounds 1200 mm, 850 mm and 600 mm Black ref 9162 11 56, turquoise ref 9162 05 33 and yellow ref 9162 03 54 Wall-mounted on 3D arm and rail

•) aw 0.85

 $\begin{array}{rrrr} S & 0.27 \ m^2 \\ EAA & M \ 0.54 \ m^2 \\ L & 1.07 \ m^2 \end{array}$

FIXINGS Wall S, M (M) S, M, L Ceiling S, M, L



Round

Custom-made

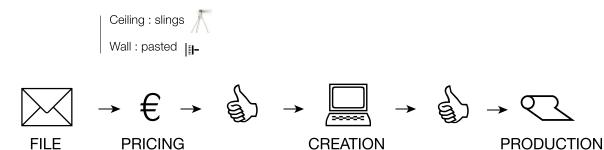
Unlock your creativity !

Our production workshop manages the cutting of your shapes. For wall or ceiling installation according to your instructions and the technical suitability of the format.

Customisable shapes

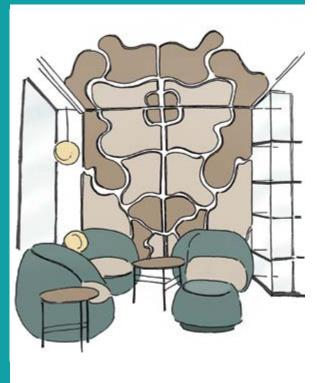
Cut from the mother board $2400 \times 1200 \text{ mm}$ Cut board = entire board is invoiced

Choix of fixing



A design office will assist your throughout the implementation of your project :

- No minimum order
- 6 to 8 week leadtime depending on the project
- File format : JPG, TIF, PSD, EPS, PDF > 300 dpi to be sent to contact-texdecor@texdecor.com



INSPIRATION

Customised Beige ref 02 18 & Beige ref 02 44 Wall and ceiling-mounted with paste





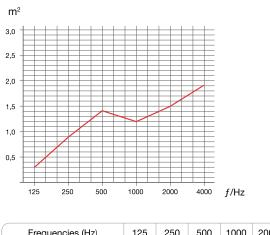


) αw 0.85 / AAE 1.40

Acoustic values

Wall-mounted with 3D arm and ceiling-mounted with slings

Reference format	EAA	αw	NRC
Square 1200 x 1200 mm	1,36 m²	0,85	0.80



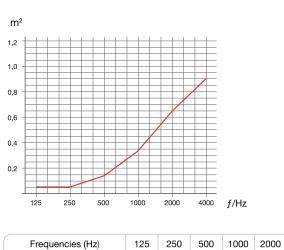
Frequencies (Hz)	125	250	500	1000	2000	4000
Absorption area of square 1200x1200 with 200mm plenum	0.3	0.9	1.4	1.2	1.5	1.9

Table of equivalent absorption areas per object

Panels	Equivalent absorption area (in m²)
Banana Leaf S	0.13 m ²
Banana Leaf M	0.62 m ²
Banana Leaf L	1.23 m ²
Philodendron Leaf S	0.19 m ²
Philodendron Leaf M	0.71 m²
Philodendron Leaf L	1.19 m ²
Maple Leaf S	0.18 m ²
Maple Leaf M	0.72 m ²
Round 600	0.27 m ²
Round 850	0.54 m ²
Round 1200	1.07 m ²

Pasted on the wall

Alpha sabine



0.05

0.05

0.15

0.35

0.65

	αw	NRC
—	0,25	0.30

4000

0.9

Finishes

Fixing



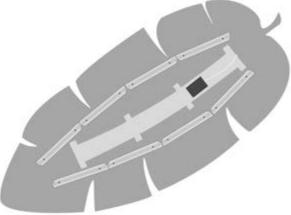
Wall – Rotating 3D arm

Ceiling – 3 in 1 sling

Lighting



Example : Neon LED / Banana leaf M



Back : stiffeners for the slings fixing holesheatsink for LED + connector

Discover the whole range

Slimpanel


Compact felt acoustic panels

Available in 6 rectangular or square formats with rounded corners they are fixed using rails, 30mm from the wall to allow the use of back-lighting and the improve acoustic performance thanks to the plenum. When ceiling-mounted they are suspended by 4 adjustable cables to change the height, add style to your look and blend into the decor with the optional black or white cables.

As well as being decorative acoustic absorbents, these felt panels have a double functionality : the baffles and islands can be transformed into acoustic lighting specially desired to fulfill certain criteria : lighting, energizing, signposting or decorating a space. Luminous strips and LED backlighting with transformers, long-lasting and using very low amounts of energy are directly mounted on the panels in the workshop to ensure easy and safe installation.



SLIMPANEL WALL



SLIMPANEL CONCEPT



SLIMPANEL ISLAND



SLIMPANEL BAFFLE



SLIMPANEL LOUVRE



SLIMWALL

Compact felt objects

The SlimPanel acoustic solutions efficiently absorb sound waves, and contribute towards the reduction of the noise level, improving the users' comfort. The advantages due to the quality of the polyester compact-felt absorbent are multiple depending on the location : conversing easily in a restaurant, improving intelligibility of speech, rendering the surrounding muted and private to guarantee concentration in a workplace.

SlimPanel offers a large range of acoustic solution to suit each project, depending on the layout, the desired style and the acoustic improvement required. Light and compact, each product in the range is quick and easy to install, on walls, ceilings or floors.

Products specifically designs for public buildings : offices and administrations, restaurants, hotels, reception areas, institutions, schools and sports halls, businesses.



SLIMPANEL TOTEM

Slimcolor

SlimColor is a slim line compact-felt acoustic absorbent, ecologically designed using recycling plastic bottles. Its range of 15 colours is composed of essentials and accent colours to create multiple combinations. From light and natural shades for muted looks and bright energetic colours to energize the surroundings.

The excellent shock and scratch-resistance of these decorative absorbent makes it a long-term solution for all public buildings. Its 10% polyester composition is suitable for use in damp environments. Its high fire-rating B s2 d0 meets the more stringent safety requirements. Its Oeko-tex labels guarantees that the product does not contain harmful chemicals.



SLIMCOLOR

Download brochure, and technical information Order your free samples

on www.texdecor.com/en/





Publication date : January 2022 Texdecor, 2 rue d'Hem, 59780 Willems Tel : + 33 (0)3 20 61 75 41 - Fax : + 33 (0)3 20 61 75 66 - www.texdecor.com/en/

TEXSLDBROGB

